Name: _____

Printed Letter Practice: 1

We can use printed letters: a. to label a picture b. instead of numbers on a list

elf	donkey	apple	cake	baby
a. apple	a. Th	re apple	is red.	
b.	þ.			
С.	C.			
d.	d.			
e.	⊖.			



Date:


Name: ____

Printed Letter Practice: 2

We can use printed letters: a. to label a picture

b. instead of numbers on a list

house	flower	jumper	goat	igloo
	a. Th	re flower	<u>is in a</u>	_pot
a. flower				
	b.			
<u>с.</u>	С.			
d.	C.			
e.	<u> </u>			

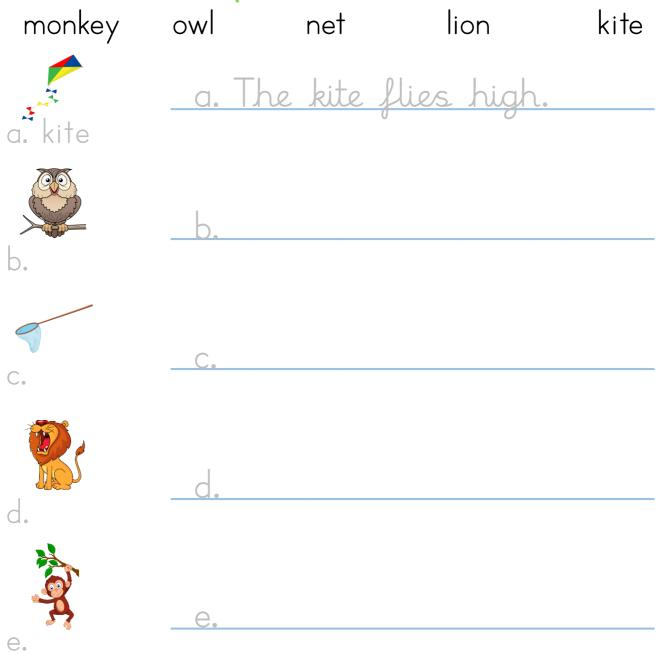



Date:

Name: _

Printed Letter Practice: 3

We can use printed letters: a. to label a picture b. instead of numbers on a list







Name: _

Printed Letter Practice: 4

We can use printed letters: a. to label a picture b. instead of numbers on a list





Name: _

Printed Letter Practice: 5

We can use printed letters: a. to label a picture b. instead of numbers on a list

